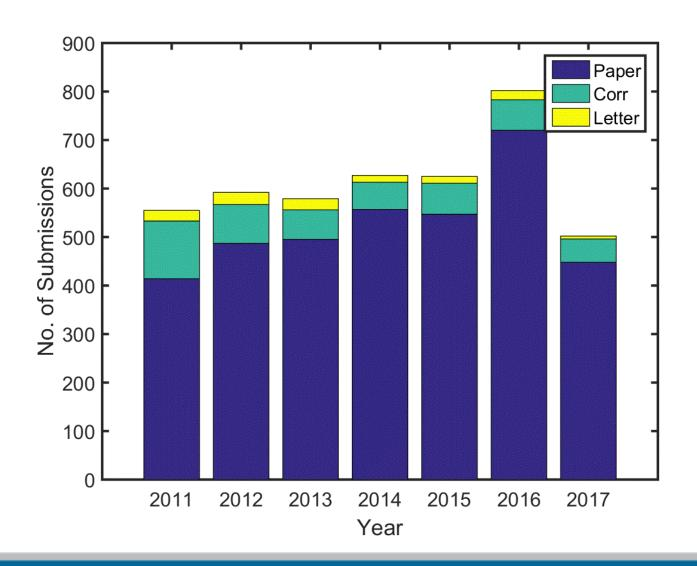
Status of T-AES

Lance Kaplan, EIC Michael Rice, Associate EIC Wolfgang Koch, Associate EIC

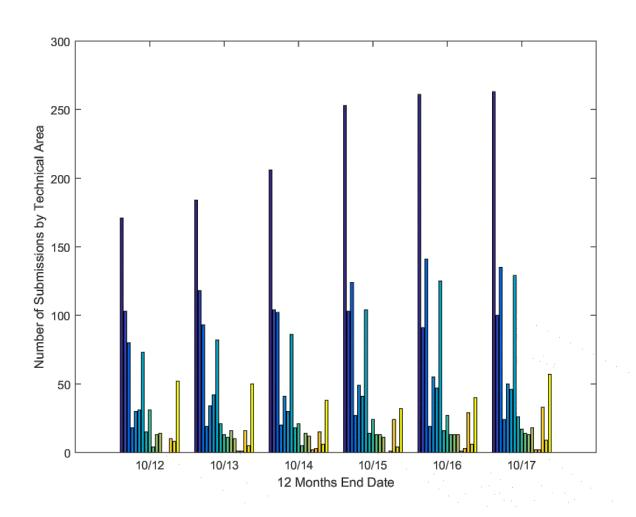


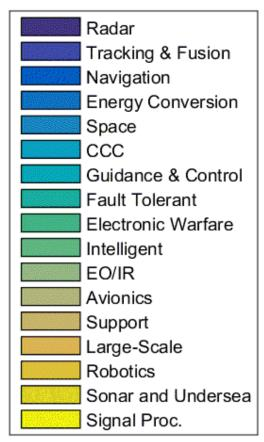
Number of Submissions to T-AES





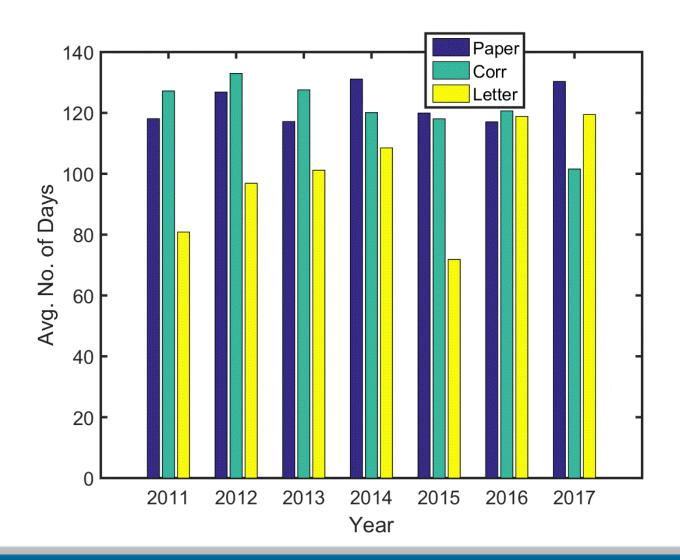
Submissions by Technical Area for T-AES







Time to First Decisions for T-AES





T-AES News

- IEEE Xplore postings:
 - June 2017 issue posted on June 8
 - August 2017 issue posted on Aug 8
 - October 2017 issue expected to be on time
- Proposed Special Sections:
 - Spectrum Sharing Systems (Shannon Blunt)
 - Advances in Federated and Fractionated
 Satellite System (Rob Vingerhoeds)



M. Barry Carlton Award

- 2011 and 2012 awards announced last year
- 2013 award will be announced this year
 - Finalizing the votes
 - December T-AES editorial will announce the winner
- Accepting nominations for 2014 and beyond



Editors and Admin Support

- New AE Appointees
 - Debora Pastina (Radar)
 - Fauzia Ahmad (Radar)
 - Anthony Martone (Radar)
 - Steven Waslander (Robotics)
 - Di Qiu (Navigation)
 - Luke Rosenberg (Radar)
 - Mark Mueller (Fault Tolerant Systems)
 - Yvo Boers (Target Tracking)
- Jamie Zink replaced Mehak Chopra in July to provide admin support of final files and sending reminders to the AEs

for Humanity

Technical Editor Term Completions

- Jade Morton (term is renewable)
- Kainam Thomas Wong (term is renewable)
- Stefano Coraluppi (term is renewable)
- Sertac Karaman (Gokhan Inalhan will replace)
- Heesung Kwon (need a replacement)



AE Performance for T-AES

	Time to fi	rst report (days)	Final disp	osition of	papers rea	ching first re	port		
Name	Average	Max	Min	Accepted	Rejected	Decision	Withdrawn	No Decision	Total	Acceptance Rate (%)
Adve, Raviraj	148		60	3	5					. ,
Ahmad, Fauzia	1 0			0	0					
Akella, Maruthi R.	274	_		2	0		0	1	3	
Aloi, Daniel	0			0	0	0		0		
Baum, Marcus	104	110	99	0	2	0	0	4	6	0
Blair, William	0			0	0	0		0		
Blanke, Mogens	143	242	10	0	2	1	0	0	2	0
Blunt, Shannon	95	157	5	10		12	1	4	24	53
Braca, Paolo	92	175	20	4	4	6	0	2	10	50
Charlish, Alexander	150	280	52	4	3	12	1	2	10	57
Choukroun, Daniel	231	233	228	1	1	0	0	1	3	50
Ciuonzo, Domenico	91	129	79	2	2	7	0	1	5	50
Coraluppi, Stefano	140	212	104	0	0	6	0	1	1	0
Curran, James	116	184	77	3	4	8	0	2	9	43
Davidson, Keith	163	194	133	2	0	1	0	4	6	100
Dempster, Andrew	112	165		3		13	0	2		100
Ducard, Guillaume	93			0	2	3	0	2		
Efe, Murat	136			5	4	6		3		
Gao, Grace	133			2			0	1	9	
Ghose, Debasish	148	201	103	2	3		0	1		
Gini, Fulvio	91	145		9	8	17	0	3		53
Goodman, Nathan	599	599		1	1	0	_	0		
Govaers, Felix	201	371	105	5	0			4	9	
Hanebeck, Uwe	141	288		1	3		0	0		25
Hary, Stephen	0	_	_	0	0	0		0		_
Hwang, Inseok	106	135		5	4	5	_	0	_	
Idan, Moshe	113	171	74	1	1	2	0	0		50
Inalhan, Gokhan	0	0	_	0	0	0	0	4		0
Jah, Moriba	182	239		2	1	2	0	0		
Jauffret, Claude	0		_	0	0	_	_	0	_	_
Joerger, Mathieu	102	240		2	5			3		
Kaplan, Lance	103	165		10		10		2	14	91
Karaman, Sertac	262	381	159	9	3	1	0	1	13	75



AE Performance for T-AES (Cont)

	Time to fi	rst report (days)	Final disp	osition of	papers rea	ching first re	port		
Name	Average	Max	Min	Accepted	Rejected	Decision to Revise	Withdrawn	No Decision	Total	Acceptance Rate (%)
Kassas, Zaher (Zak)	139				5		0			0
Khorasani, K.	260						0			0
Koch, Wolfgang	0	0	0	0	0	0	0	0	0	0
Kulpa, Krzysztof	91	169	5	10	8	14	0	3	21	56
Kwon, Heesung	171	241	75	4	3	3	0	6	13	57
Lan, Jian	117	215	77	1	0	7	0	3	4	100
Lee, Young	222	323	145	2	1	1	0	0	3	67
Li, Junfeng	103	145	56	5	2	6	0	1	8	71
Lombardo, Pierfrance	105	196	33			19	0	2		47
Marano, Stefano	0	0	0	2	0		0			100
Martone, Anthony	82	84	81	0			0	_		0
Maskell, Simon	209	283	143		3	3	0	4	8	25
Matta, Vincenzo	364	364	364	1	0	0	0	0	-	100
Mazumder, Sudip	192	322	120	1	1	1	0		6	50
Ma, Yunqian	281	390	122	0	0		0		1	0
Mihaylova, Lyudmila	135		1	4	4	5	0			50
Mir, Hasan	94	158		3			0			38
Mori, Shozo	176		112	2			0		_	100
Morton, Jade	148			3			0		7	50
Mueller, Mark	0	_	_	0		_	0			0
Nakasuka, Shinichi	401	667	107	2		2	0		4	67
Narayanan, Ram	109	145	72	6			0			55
Pace, Phillip	260	468	83			_	0		12	38
Pastina, Debora	83		76			2	0			0
Pham, Khanh	108	158	82	2	2		0			50
Pillai, Prashant	227	366		2	0		0		6	100
Pollini, Lorenzo	0	_		0			0			0
Qiu, Di	50	82	31	0	2	1	0		3	0
Raghavan, R	99	188		4	8		0		16	33
Ram, Shobha	115			5			0		14	38
Rice, Michael	95	140						-		71
Rodrigues, Luis	93	140			4		0	_		20
Rosenberg, Luke	77	77	77	0	0	1	0	5	5	0



AE Performance for T-AES (Cont)

	Time to first report (days)			Final disposition of papers reaching first report						
Name	Average	Max	Min	Accepted	Rejected	Decision to Revise	Withdrawn	No Decision	Total	Acceptance Rate (%)
Rossi, Tommaso	140	329	10	2	0	6	0	2	4	100
Ryoo, Chang-Kyung	247	308	187	0	1	1	0	4	5	0
Sabatini, Roberto	212	348	64	1	3	3	0	4	8	25
San Antonio, Geoffrey	459	459	459	0	0	0	0	0	0	0
Schaub, Hanspeter	107	207	2	3	6	4	0	1	10	33
Sengupta, Anirban	102	173	20	0	2	3	0	3	5	0
Shima, Tal	102	165	7	3	5	5	0	1	9	38
Shtessel, Yuri	86	115	38	0	2	2	0	3	5	0
Singla, Puneet	90	224	0	0	3	0	0	7	10	0
Tague, John	0	0	0	0	0	0	0	0	0	0
Tahk, Min-Jea	354	414	250	1	0	1	0	0	1	100
Tsourdos, Antonios	168	356	70	4	0	6	0	3	7	100
Veerachary, Mummad	211	360	88	1	1	4	0	3	5	50
Vladimirova, Tanya	358	358	358	1	0	0	0	5	6	100
Vo, Ba-Ngu	136	228	74	1	5	4	0	2	8	17
Wallace, Jon	120	182	14	1	2	4	1	3	7	33
Waslander, Steven	0	0	0	0	0	0	0	4	4	0
Watts, Simon	96	145	3	10	10	14	0	5	25	50
Willett, Peter	0	0	0	0	0	0	0	0	0	0
Willink, Tricia	113	154	68	2	1	6	0	3	6	67
Wong, Kainam Thoma	79	133	0	5	18	10	0	4	27	22
Wu, Yuanxin	95	213	4	0	2	10	0	4	6	0
Yu, Kegen	116	238	62	1	7	1	1	5	14	13
Zhu, Zhen	208	386	108	4	1	5	0	5	10	80



Submission by Country

September 2013 - Augus	t 2015	0
Country*	Total Manuscrip	Acceptance Rate 40%
Algeria	2	40% 50%
Argentina	20	35%
Australia	20	33%
Austria	2	50%
Belgium Brazil	5	87%
Canada	36	81%
Chian	30	100%
China	368	30%
Colombia	300	0%
Czech Republic	5	0%
	1	0%
Denmark Egypt	4	0%
Estonia	1	0%
Finland	6	87%
France	26	50%
Germany	20	85%
Greece	4	75%
Hong Kong	6	33%
India	84	13%
Iran	53	10%
Israel	10	70%
Italy	37	62%
Japan	8	25%
Jordan	1	0%
Kazakhstan	1	0%
Korea	5	20%
Korea (south), Republic O		52%
Korea Republic	1	100%
Korea Republic Of	1	0%
Kuwait	1	0%
Luxembourg	3	33%
Malaysia	4	0%
Malta	1	0%
Mexico	2	50%
Netherlands	4	50%
New Zealand	1	0%
Nigeria	1	0%
Norway	2	50%
Oman	1	0%
P. R. China	5	0%
P.r.china	1	0%
Pakistan	9	29%
Poland	3	33%
Portugal	4	75%
R. O. C.	1	100%
Rep. Of Korea	1	0%
Romania	3	0%
Russia	6	50%
Saudi Arabia	2	0%
Scotland - United Kingdom	1	0%
Serbia And Montenegro	4	75%
Singapore	17	78%
Slovak Republic	1	0%
Slovenia	2	50%
South Africa	7	43%
South Korea	18	44%
Spain	21	25%
Sweden	5	80%
Taiwan	13	20%
Thailand	1	100%
Tunisia	1	0%
Turkey	15	40%
United Arab Emirates	2	0%
United Kingdom	24	48%
United States of America	223	53%
Venezuela	2	0%
Unknown	9	67%
TOTAL	1180	40%

2017			
Lotal Manuscrip	Acceptance Kate		
	25%		
	0%		
	48%		
2	0%		
	0% 18%		
	18%		
	28%		
	20%		
	100%		
	0%		
	25%		
1	0%		
1	0%		
3	100%		
4	0%		
6	0%		
1	0%		
7	80%		
	38%		
	44%		
	50%		
	87%		
	7%		
	0% 18%		
	83% 0%		
	32%		
17	27%		
	0%		
52	28%		
	0%		
	D%		
	0%		
1	0%		
2	0%		
4	0%		
2	0%		
8	25%		
2	0%		
	0%		
	33%		
	0%		
	0%		
	0%		
	50%		
5	0% 0%		
	0% 0%		
	50%		
	87%		
	18%		
	0%		
	30%		
18	33%		
19	33%		
8	20%		
3	0%		
9	0%		
1	100%		
5	33%		
20	42%		
5	40%		
66	40%		
244	39%		
1	0%		
1	0%		
	State Stat		

