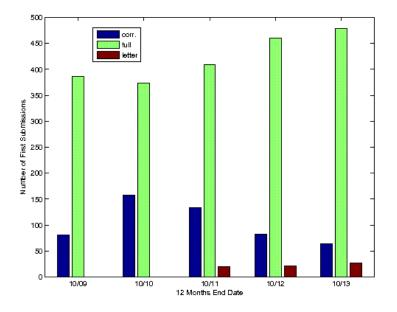
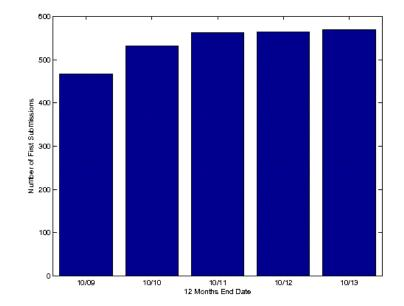
Status of the IEEE Transactions on Aerospace and Electronic Systems

Lance Kaplan, Editor-In-Chief

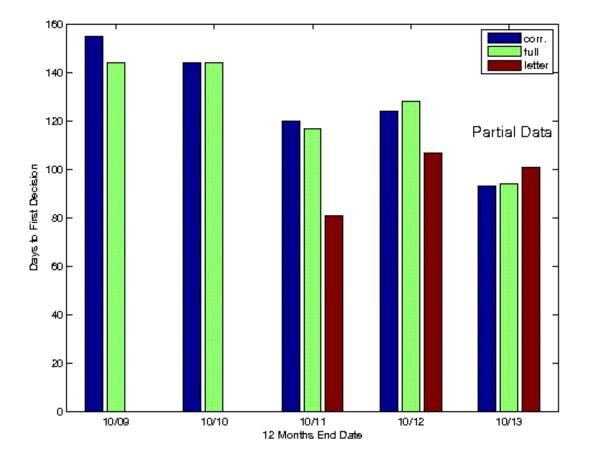
October 5, 2013

Number of Submissions

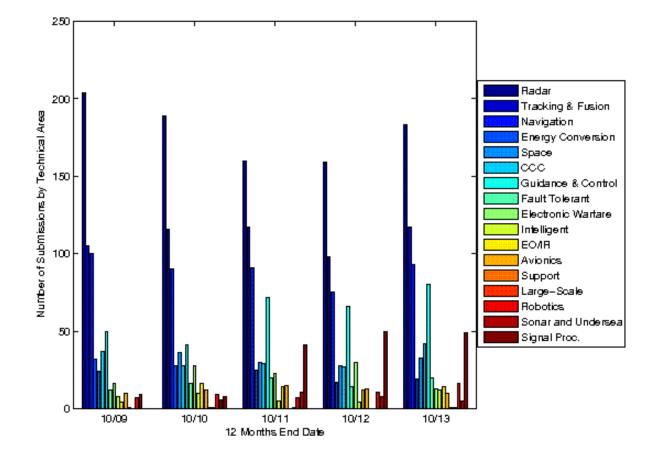




Time to First Decisions



Submissions by Technical Area



IEEE Policy News

- IEEE Xplore
 - New metadata requirements for preprints and articles
 - Metadata issue will be covered within new post acceptance workflow

Other Issues

Paper Format

- January 2013 issue will be justified
- 2010 Barry Carlton Award
 - Winners are Nick Whiteley, Sumeetpal Singh and Simon Godsill, "Auxiliary Particle Implementation of Probability Hypothesis Density Filter"
 - Accepting nominations for 2011 award
- Potential idea IEEE T-AES Blog
 - Only IEEE AESS members can comment about papers
 - The world can see the comments
 - Is this feasible?



Special Section: CS Applied to Radar

- 31 papers submitted
- 13 accepted
- 12 rejected
- 1 abandoned
- 2 withdrawn
- 3 still under process
- Target date for final manuscripts was April 2013
- Expect the process for the remaining 3 papers to be resolved within a month

Editors

- Resignations
 - Wolfgang Koch (Tracking & Multisensor Systems TE)
- New Appointees
 - Stefano Coraluppi (Tracking & Multisensor Systems TE)
 - Sertac Karaman (Robotics Systems TE)
 - Geoffrey San Antonio (Radar Systems)

AE Performance

	Time to first re	eport (days)		Final dispositi	on of papers re	aching first rep	ort				
Name	Average	Max	Min	Accepted	Rejected	Decision to Re	Withdrawn	No Decision	Total	Acceptance R	ate (%)
Abramovich, Yuri	418	418	418	0	0	0	0	0	0	0	
Adve, Raviraj	121	191	85	5	4	9	0	5	14	56	
Akella, Maruthi R.	222	468	65	0	1	1	0	3	4	0	
Aloi, Daniel	70	141	0	1	6	3	0	6	13	14	
Baker, Chris	116	204	66	9	0	9	0	6	15	100	
Bell, Mark	0	0	0	0	0	0	0	0	0	0	
Blair, William	0	0	0	0	0	0	0	0	0	0	
Blanding, Wayne	86	154	0	8	9	7	0	5	22	47	
Blanke, Mogens	155	322	0	1	3	4	0	3	7	25	
Blunt, Shannon	83	124	1	5	4	9	0	3	12	56	
Braasch, Michael	101	133	69	6	0	1	0	0	6	100	
Campbell, Mark E.	0	0	0	0	0	0	0	0	0	0	
Choukroun, Daniel	291	455	182	2	0	3	0	2	4	100	
Coraluppi, Stefano	120	183	14	4	5	3	0	3	12	44	
Dempster, Andrew	115	202	69	5	2	14	0	4	11	71	
Efe, Murat	96	316	0	6	9	2	0	4	19	40	
Ender, Joachim	165	263	134	1	1	2	0	0	2	50	
Gebre-Egziabher, Demoz	0	0	0	0	0	0	0	0	0	0	
Ghose, Debasish	128	244	51	4	6	2	0	4	14	40	
Gini, Fulvio	64	98	1	9	7	16	0	5	21	56	
Goodman, Nathan	162	279	25	1	5	5	0	8	14	17	
Groves, Paul	132	279	13	1	1	5	0	0	2	50	
Gustafsson, Fredrik	188	213	162	0	2	0	0	0	2	0	
Hablani, Hari	0	0	0	0	0	0	0	0	0	0	
Hanebeck, Uwe	115	270	0	0	19	0	0	6	25	0	
Hary, Stephen	139	258	86	1	1	1	0	3	5	50	
Hwang, Inseok	145	337	70	4	3	4	0	1	8	57	
Idan, Moshe	121	213	8	3	7	2	0	1	11	30	
Jah, Moriba	116	175	94	4	3	2	0	0	7	57	
Jauffret, Claude	135	235	93	1	2	2	0	7	10	33	
Kaplan, Lance	29	179	0	16	38	15	1	6	61	30	
Karaman, Sertac	0	0	0	0	0	0	0	4	4	0	
Khorasani, K.	133	216	6	0	3	1	0	3	6	0	
Koch, Wolfgang	130	339	0	10	11	10	0	8	29	48	
Krishnamurthy, Vikram	0	0	0	0	0	0	0	0	0	0	
Kwon, Heesung	89	189	1	5	4	12	0	1	10	56	
Lachapelle, Gerard	0	0	0	0	0		0	0	0		
Lee, Jim	0	0	0	0	0	0	0	0	0	0	
Li, Junfeng	99	128	74	1	2	5	0	0	3	33	
Lombardo, Pierfrancesco	201	254	127	3		8	0	6	10		

AE Performance (Cont)

	Time to first re	eport (days)		Final disposition of papers reaching first report							
Name	Average	Max	Min	Accepted	Rejected	Decision to Re	Withdrawn	No Decision	Total	Acceptance R	ate (%)
Luginbuhl, Tod	257	314	212	3	0	1	0	7	10	100	
Marano, Stefano	107	167	19	6	7	10	0	4	17	46	
Mazumder, Sudip	295	295	295	1	0	1	0	0	1	100	
Michelson, Robert	0	0	0	0	0	0	0	0	0	0	
Mihaylova, Lyudmila	120	177	74	3	3	10	0	3	9	50	
Mortari, Daniele	94	161	53	1	2	2	0	1	4	33	
Morton, Jade	127	269	4	1	3	3	0	7	11	25	
Nakasuka, Shinichi	234	396	135	3	0	3	0	3	6	100	
Narayanan, Ram	80	129	5	5	5	8	0	2	12	50	
Nickel, Ulrich	127	222	59	10	6	14	0	0	16	63	
Patterson-Hine, Ann	0	0	0	0	0	0	0	0	0	0	
Polivka, William	49	175	0	2	5	2	0	1	8	29	
Pullen, Sam	0	0	0	0	0	0	0	0	0	0	
Rangaswamy, Muralidhar	123	174	0	2	2	3	0	0	4	50	
Rauhut, Holger	84	93	72	3	0	8	0	0	3	100	
Rice, Michael	71	201	0	6	8	16	0	5	19	43	
Robertazzi, Thomas	122	212	0	4	5	11	0	0	9	44	
Rodrigues, Luis	0	0	0	0	0	0	0	2	2	0	
Ruggieri, Marina	0	0	0	0	0	0	0	0	0	0	
Saleh, Joseph	28	28	28	0	0	1	0	1	1	0	
Salmond, David	0	0	0	0	0	0	0	0	0	0	
San Antonio, Geoffrey	0	0	0	0	0	0	0	5	5	0	
Schirinzi, Gilda	90	94	84	1	1	3	0	0	2	50	
Strohmer, Thomas	196	224	148	1	1	1	0	0	2	50	
Tague, John	58	143	4	6	0	1	0	0	6	100	
Tahk, Min-Jea	116	247	0	1	3	3	1	2	7	25	
Veerachary, Mummadi	0	0	0	0	0	0	0	1	1	0	
Vladimirova, Tanya	209	312	161	1	0	2	0	0	1	100	
Vo, Ba-Ngu	125	245	4	3	4	3	0	4	11	43	
Watts, Simon	133	312	92	5	1	5	0	5	11	83	
Weiss, Matthias	125	151	35	3	1	2	0	0	4	75	
Willett, Peter	105	165	61	3	1	0	0	0	4	75	
Wong, Kainam Thomas	94	165	0	2	6	6	0	4	12	25	
Yu, Kegen	119	191	78	0	5	2	0	5	10	0	

Submission by Country

Aanuscript by Country Report September 2009 - August 2011							
Country*	Total Manuscripts	Acceptance Rate					
Algeria	6						
Argentina	1	0%					
Australia	45	51%					
Austria	3						
Belgium	2	50%					
Brazil	6	40%					
Canada	58	43%					
Chile	1	0%					
China	293	18%					
China, P.r.	1	100%					
Denmark	1						
Egypt	4	0%					
Finland	3	33%					
France	23	40%					
Germany	19	68%					
Greece	3	67%					
Hong Kong	10	50%					
India	29	19%					
ran	29	7%					
ran	28						
iraq Ireland	1						
	9						
srael							
taly	41	66%					
Japan							
Korea	6						
Korea (south), Republic Of	33	32%					
Korea, Republic Of	1	0%					
Lebanon	1						
Liechtenstein	1						
Malaysia	4	0.10					
Malta	1	0%					
Mexico	1						
Montenegro	2						
Netherlands	4						
New Zealand	1	0%					
Norway	3	33%					
P. R. China	3	0%					
P.r.china	1	100%					
Pakistan	5	40%					
People's Republic Of China	2	0%					
Poland	7	33%					
Portugal	4	50%					
Pr China	1	100%					
R. O. C.	2	0%					
Romania	2						
Russia	4						
Saudi Arabia	4						
Serbia And Montenegro	4	0%					
Singapore	17	31%					
Slovak Republic	1/						
South Africa	7						
South Korea	12	25%					
		25%					
Spain	19						
Sweden	9	100%					
Switzerland							
laiwan	23	17%					
funisia	3						
Furkey	18	53%					
J.s.	1	100%					
J.s.a.	1						
United Arab Emirates	1	100%					
United Kingdom	32	32%					
United States of America	203	50%					
lietnam	1						
Jnknown		0%					
TOTAL	1056	36%					

Country*	Total Manuscripts	Acceptance Rate
中国	1	100%
Algeria	9	0%
Argentina	1	09
Australia	37	559
Austria	1	1009
Bangladesh	5	09
Belgium	3	339
Brazil	9	09
Canada	38	559
Chile	1	09
China	319	179
Colombia	1	09
Czech Republic	1	09
Denmark	2	509
Egypt	9	149
Finland	6	409
France	31	659
Germany	25	689
Greece	20	259
Hong Kong	13	739
Hong Kong India	32	/3%
Iran	37	259
Iraq	1	09
Ireland	1	09
Israel	12	509
Italy	34	599
Japan	7	209
Korea	9	299
Korea (south), Republic Of	52	329
Malaysia	2	09
Mexico	1	09
Netherlands	11	409
New Zealand	2	09
Nigeria	1	09
P. R. China	5	09
P.r.china	1	09
Pakistan	11	09
People's Republic Of China	1	1009
Poland	5	339
Portugal	2	09
Pr China	3	
Qatar	1	09
Rep. Of Korea	3	09
Romania		259
Russia	4	339
Hussia Saudi Arabia	4	337
Serbia And Montenegro	2	509
		50%
Singapore Slovak Republic	16	119
Slovenia	1	09
South Africa	2	1009
South Korea	15	139
Spain	13	339
Sri Lanka	1	09
Sweden	8	759
Switzerland	1	1009
Taiwan	15	219
Tunisia	1	09
Turkey	11	139
U.s.a	2	09
U.s.a.	1	1009
United Kingdom	23	449
United States of America	229	489
Warsaw	1	09
Unknown	5	09
TOTAL	1114	